Automating Business Modeling with the AutoModelR package

Derek McCrae Norton

InterContinental Hotels Group

















Outline

- Introduction
 - The Reasoning Behind AutoModelR
 - What is AutoModelR?
- 2 AutoModelR Specifics
 - Data Exploration and Reduction
 - Modeling / Model Assesment and Selection

Outline

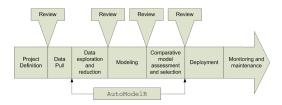
- Introduction
 - The Reasoning Behind AutoModelR
 - What is AutoModelR?
- 2 AutoModelR Specifics
 - Data Exploration and Reduction
 - Modeling / Model Assesment and Selection

- The modeling process can be lengthy.
- A standardized process can be defined.
- Many steps can be simple in implementation, if not in scope.
- A standardized report can aid in understanding.

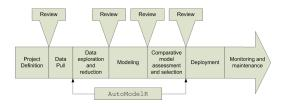
- The modeling process can be lengthy.
- A standardized process can be defined.
- Many steps can be simple in implementation, if not in scope.
- A standardized report can aid in understanding.

- The modeling process can be lengthy.
- A standardized process can be defined.
- Many steps can be simple in implementation, if not in scope.
- A standardized report can aid in understanding.

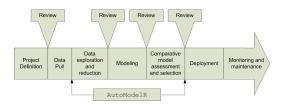
- The modeling process can be lengthy.
- A standardized process can be defined.
- Many steps can be simple in implementation, if not in scope.
- A standardized report can aid in understanding.




- Process is standardized in a broad sense.
- Process is followed with or without automation.
- When 40+ requests are sitting in queue, any savings of time is greatly appreciated.



- Process is standardized in a broad sense.
- Process is followed with or without automation.
- When 40+ requests are sitting in queue, any savings of time is greatly appreciated.



- Process is standardized in a broad sense.
- Process is followed with or without automation.
- When 40+ requests are sitting in queue, any savings of time is greatly appreciated.



- Process is standardized in a broad sense.
- Process is followed with or without automation.
- When 40+ requests are sitting in queue, any savings of time is greatly appreciated.

Outline

- Introduction
 - The Reasoning Behind AutoModelR
 - What is AutoModelR?
- 2 AutoModelR Specifics
 - Data Exploration and Reduction
 - Modeling / Model Assesment and Selection

- Automation of three standardized tasks.
 - Data Exploration and Reduction
 - 2 Modeling
 - Model Assesment and Selection
- Most of the focus is on task 1.
- Tasks 2 and 3 are generally first steps to more involved work.

- Automation of three standardized tasks.
 - Data Exploration and Reduction
 - 2 Modeling
 - Model Assesment and Selection
- Most of the focus is on task 1.
- Tasks 2 and 3 are generally first steps to more involved work.

- Automation of three standardized tasks.
 - Data Exploration and Reduction
 - Modeling
 - Model Assesment and Selection
- Most of the focus is on task 1.
- Tasks 2 and 3 are generally first steps to more involved work.

- Automation of three standardized tasks.
 - Data Exploration and Reduction
 - Modeling
 - Model Assesment and Selection
- Most of the focus is on task 1.
- Tasks 2 and 3 are generally first steps to more involved work.

- Automation of three standardized tasks.
 - Oata Exploration and Reduction
 - Modeling
 - Model Assesment and Selection
- Most of the focus is on task 1.
- Tasks 2 and 3 are generally first steps to more involved work.

- Automation of three standardized tasks.
 - Oata Exploration and Reduction
 - Modeling
 - Model Assesment and Selection
- Most of the focus is on task 1.
- Tasks 2 and 3 are generally first steps to more involved work.

Outline

- Introduction
 - The Reasoning Behind AutoModelR
 - What is AutoModelR?
- 2 AutoModelR Specifics
 - Data Exploration and Reduction
 - Modeling / Model Assesment and Selection

- Drop variables with a high percentage of missing values.
- Create indicator variables for presence in variables with a medium percentage of missing values.
- Impute variables with a low percentage of missing values.
- Drop variables with zero variation.
- Add log transformed variables.
- Conduct basic filter variable selection based on relevance and redundancy.

- Drop variables with a high percentage of missing values.
- Create indicator variables for presence in variables with a medium percentage of missing values.
- Impute variables with a low percentage of missing values
- Drop variables with zero variation.
- Add log transformed variables.
- Conduct basic filter variable selection based on relevance and redundancy.

- Drop variables with a high percentage of missing values.
- Create indicator variables for presence in variables with a medium percentage of missing values.
- Impute variables with a low percentage of missing values.
- Drop variables with zero variation.
- Add log transformed variables.
- Conduct basic filter variable selection based on relevance and redundancy.

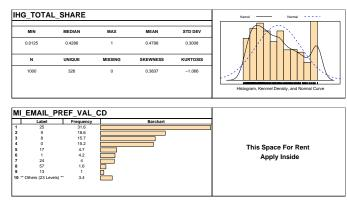
- Drop variables with a high percentage of missing values.
- Create indicator variables for presence in variables with a medium percentage of missing values.
- Impute variables with a low percentage of missing values.
- Drop variables with zero variation.
- Add log transformed variables.
- Conduct basic filter variable selection based on relevance and redundancy.

- Drop variables with a high percentage of missing values.
- Create indicator variables for presence in variables with a medium percentage of missing values.
- Impute variables with a low percentage of missing values.
- Drop variables with zero variation.
- Add log transformed variables.
- Conduct basic filter variable selection based on relevance and redundancy.

- Drop variables with a high percentage of missing values.
- Create indicator variables for presence in variables with a medium percentage of missing values.
- Impute variables with a low percentage of missing values.
- Drop variables with zero variation.
- Add log transformed variables.
- Conduct basic filter variable selection based on relevance and redundancy.

General Steps II

- Create summary tables.
- Create plots. (Thanks to Jim Porzak)



Outline

- Introduction
 - The Reasoning Behind AutoModelR
 - What is AutoModelR?
- 2 AutoModelR Specifics
 - Data Exploration and Reduction
 - Modeling / Model Assesment and Selection

Modeling Goals

- As yet incomplete.
- Create a portfolio of models for particular types of dependent variables
 - Continuous
 - Binary Categorical
 - Multicategory Categorical

Modeling Goals

- As yet incomplete.
- Create a portfolio of models for particular types of dependent variables
 - Continuous
 - Binary Categorical
 - Multicategory Categorical

Modeling Goals

- As yet incomplete.
- Create a portfolio of models for particular types of dependent variables
 - Continuous
 - Binary Categorical
 - Multicategory Categorical

Summary

- The initial goal of AutoModelR was to automate as much as possible of the Exploratory Data Analysis in the modeling process.
 - This is achieved with a Sweave document that is intelligent enough to make choices similar to mine.
- The goal is now to expand this to include automated initial modeling and model comparison.

Outlook

- Continue to add initial models to be fit
- Consider a rewrite specifically for time series data.



Summary

- The initial goal of AutoModelR was to automate as much as possible of the Exploratory Data Analysis in the modeling process.
 - This is achieved with a Sweave document that is intelligent enough to make choices similar to mine.
- The goal is now to expand this to include automated initial modeling and model comparison.

Outlook

- Continue to add initial models to be fit.
- Consider a rewrite specifically for time series data.



Summary

- The initial goal of AutoModelR was to automate as much as possible of the Exploratory Data Analysis in the modeling process.
 - This is achieved with a Sweave document that is intelligent enough to make choices similar to mine.
- The goal is now to expand this to include automated initial modeling and model comparison.

Outlook

- Continue to add initial models to be fit.
- Consider a rewrite specifically for time series data.



Screenshots





